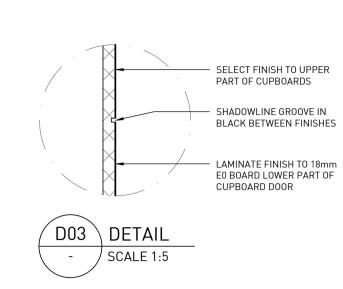
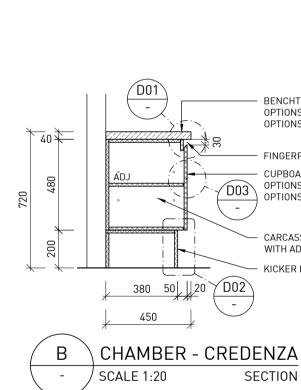


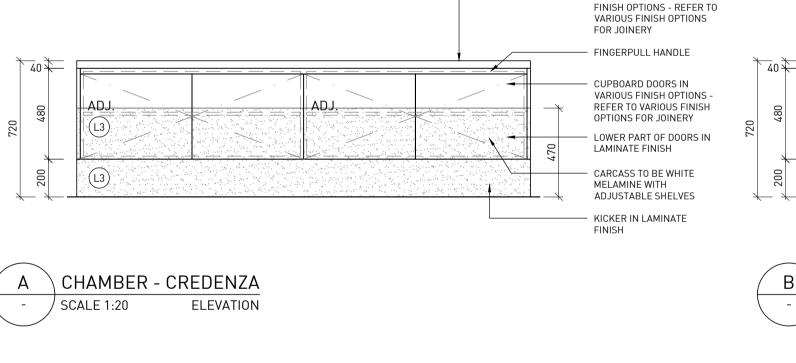
 SELECT FINISH TO MATCH - RUBBER BUMP STOP - SELECT FINISH TO 18mm E0

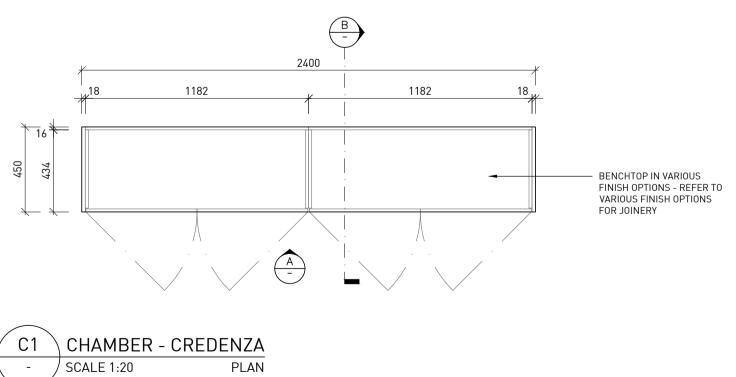
WHITE MELAMINE TO INTERNAL CARCASS — LAMINATE FINISH TO 18mm E0 BOARD CUPBOARD DOORS WITH MATCHING ABS EDGING \square RUBBER BUMP STOP LAMINATE FINISH TO 18mm E0 BOARD KICKPLATE FFI D02 DETAIL - / SCALE 1:5



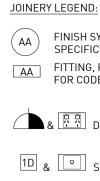


- BENCHTOP IN VARIOUS



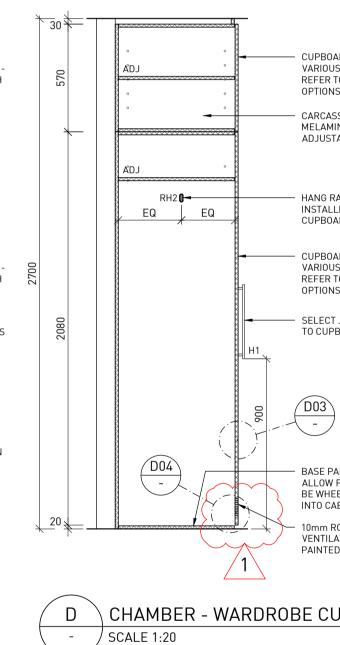


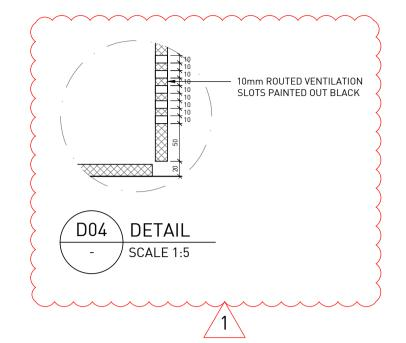
VARIOUS FINISH OPTIONS FOR JOINERY	
REFER TO VARIOUS FINISH OPTIONS FOR JOINERY AND FINISHES SCHEDULE	
TIMBER LOOK LAMINATE	
L1 - FLORENTINE WALNUT	WALNUT
L6 - NATURAL OAK	OAK
L2 - SOFT WALNUT	WHITEWASH
TIMBER VENEER	
TB3 - WALNUT	WALNUT
TB4 - OAK	OAK
TB5 - VIBRANT OAK COOL WHITE	WHITEWASH

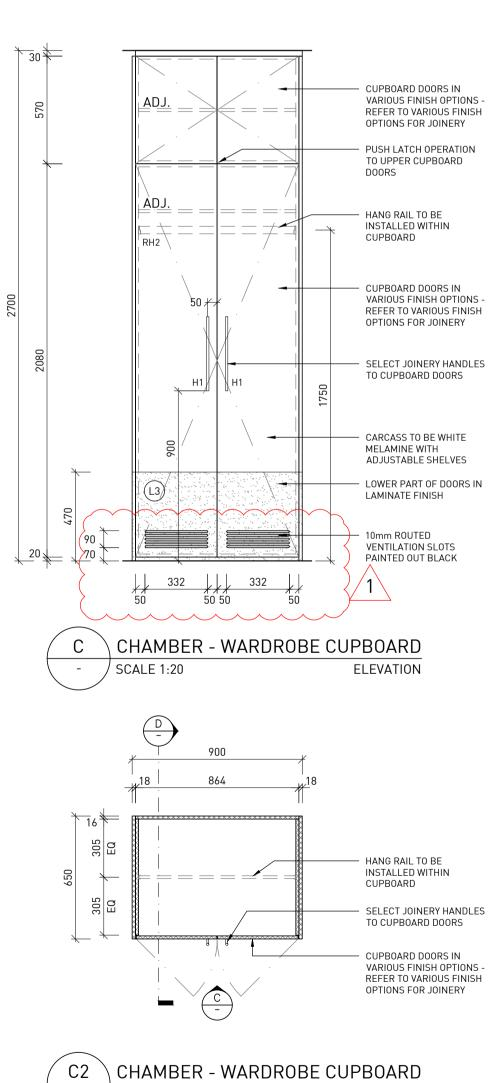


SYMBU JOINERY NO

- 1. REFER TO 2. DOORS & SPECIFIED BE USED II
- 3. ALL EXPO EDGING. I LAMINATE LAMINATE
- 4. ALL JOINE & INTERN OTHERWIS
- 5. JOINER A CONSULT DISCREPA EVALUATI
- 6. GIVEN VER (FINISHED
- 7. BUILDER 8. FOR ALL I DRAWING



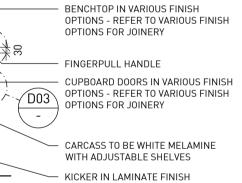




/ SCALE 1:20

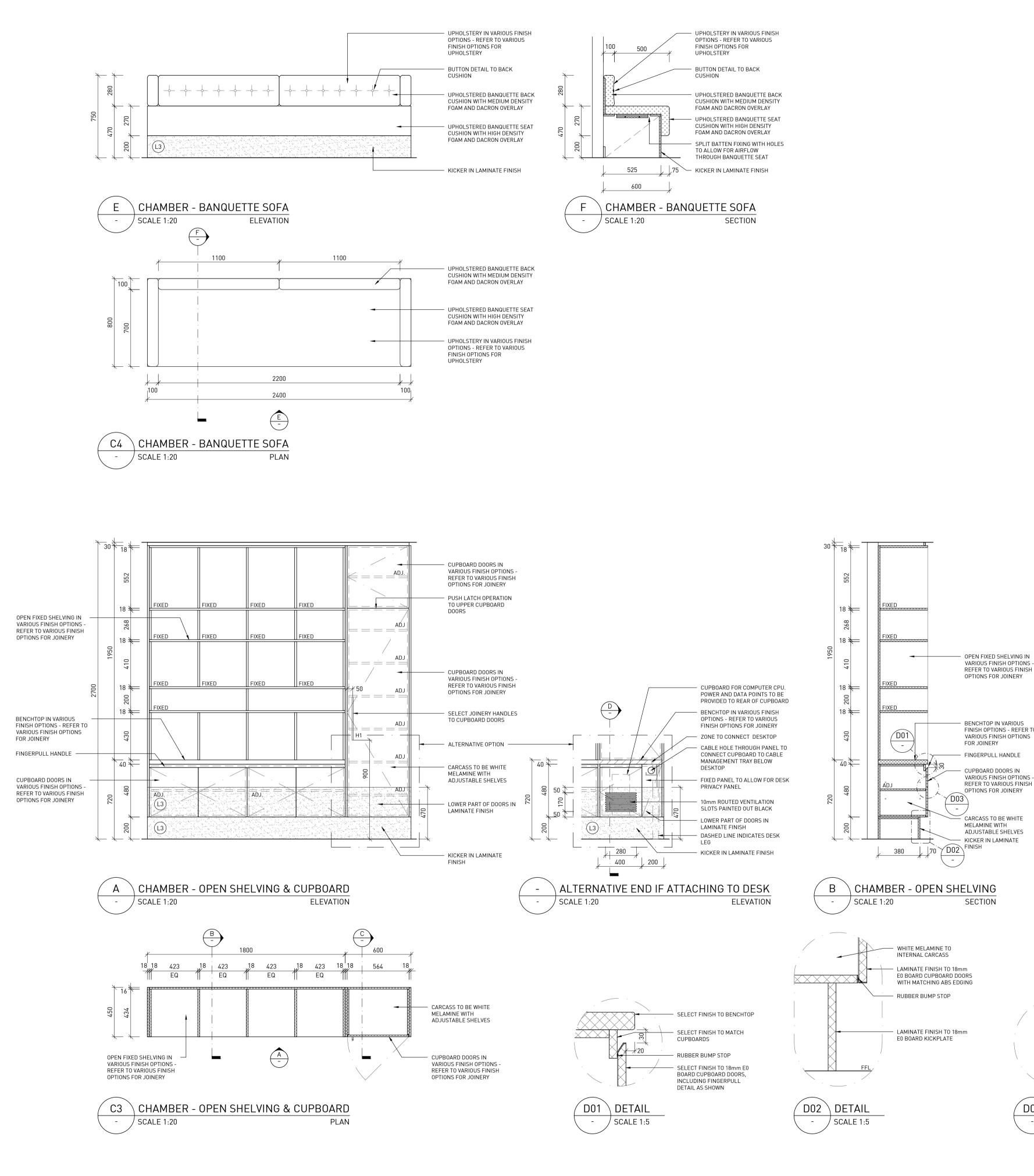
-

PLAN



SECTION

JOINERY LEGEND:	
 FINISH SYMBOL. REFER TO FINISHES SCHEDULE FOR CODE SPECIFICTION FITTING, FIXTURE & EQUIPMENT SYMBOL. REFER TO FFE SCHEDULE FOR CODE SPECIFICTION 	ABN: 50 100 783 408
& DOUBLE GPO	incorp melbourne the hub
1D & SINGLE DATA 2D & ODUBLE DATA	level 2, 696 bourke st melbourne vic 3000 australia
1U & SINGLE USB 2U & DOUBLE USB	t 03 9257 8800
SYMBOL INDICATES FINISH PATTERN/GRAIN DIRECTION	www.incorp.solutions
 JOINERY NOTES: REFER TO FINISHES & FFE SCHEDULE FOR ALL CODE SPECIFICATIONS DOORS & CARCASS OF MIN. 18mm E0 BOARD - FRONTS AND EDGES IN SPECIFIED LAMINATE FINISH. HIGH MOISTURE RESISTANT E0 BOARD TO BE USED IN WET AREA'S 	sydney melbourne brisbane perth san francisco seattle dubai
 ALL EXPOSED EDGES (UNLESS OTHERWISE NOTED) ARE TO BE ABS EDGING. NOTE: CODE INDICATED ON DETAILS TO EDGES INDICATES LAMINATE COLOUR TO BE MATCHED IN ABS EDGING NOT SHELF EDGED LAMINATE 	<u>copyright</u> these drawings and design concepts remain the property of incorp property solutions group pty ltd and may not be reproduced whole or in part without
 ALL JOINERY SHALL BE FINISHED EXTERNALLY AS NOTED ON DRAWINGS & INTERNALLY IN WHITE MELAMINE APPLIED TO EO SUBSTRATE UNLESS OTHERWISE NOTED 	the expressed permission of incorp.
5. JOINER AND BUILDER TO CO-ORDINATE ALL WORKS WITH CONSULTANTS PRIOR TO COMMENCEMENT AND DURING WORKS. ANY DISCREPANCIES TO BE BROUGHT TO INCORP'S ATTENTION FOR EVALUATION & CLARIFICATION/ALTERATION WHERE REQUIRED	<u>note</u> : all site measurements and services shall be checked prior to fabrication and/or construction. incorp shall be notified of any discrepancies on site. do not scale dimensions directly from drawings.
6. GIVEN VERTICAL DIMENSIONS TO FLOOR ARE TAKEN FROM FFL (FINISHED FLOOR LEVEL)	the contractor is to verify existing site conditions. the contractor is to check fixings to existing
 BUILDER TO PATCH & PAINT WHERE REQUIRED. FOR ALL ELECTRICAL SPECIFICATIONS PLEASE REFER TO ELECTRICAL DRAWINGS 	substrates prior to commencing work. the contractor is to install materials on site to manufacturer's recommendation. the contractor is to co-ordinate with all other trades on site. if any notation or dimensioning is unclear or conflicting, the contractor must first clarify with incorp before pricing, manufacturing or installing.
	issue rev description date
	AISSUED FOR TENDER24.01.20BISSUED FOR TENDER03.02.20
CUPBOARD DOORS IN VARIOUS FINISH OPTIONS - REFER TO VARIOUS FINISH OPTIONS FOR JOINERY	1 ADDED VENTILLATION SLOTS TO WARDROBE
CARCASS TO BE WHITE MELAMINE WITH ADJUSTABLE SHELVES	
HANG RAIL TO BE INSTALLED WITHIN CUPBOARD	
CUPBOARD DOORS IN VARIOUS FINISH OPTIONS - REFER TO VARIOUS FINISH	
OPTIONS FOR JOINERY SELECT JOINERY HANDLES	
TO CUPBOARD DOORS	
B	
BASE PANEL TO FLOOR TO ALLOW FOR SUITCASES TO BE WHEELED DIRECTLY INTO CABINET 10mm ROUTED VENTILATION SLOTS PAINTED OUT BLACK	
DROBE CUPBOARD SECTION	
	sheet status: TENDER
	scale: date: VARY @ A1 23.01.2020
	design: drawn:
	CJ CJ
	M20-0009
	BARRISTERS' CHAMBERS LIMITED
	site: LEVEL 16 & 17
	460 LONSDALE STREET MELBOURNE VIC 3000
CONTRACTOR TO	drawing title: CHAMBER C01 & C02 JOINERY DETAILS
SUPPLY SHOP DRAWINGS	A0-10.1 B
	1]



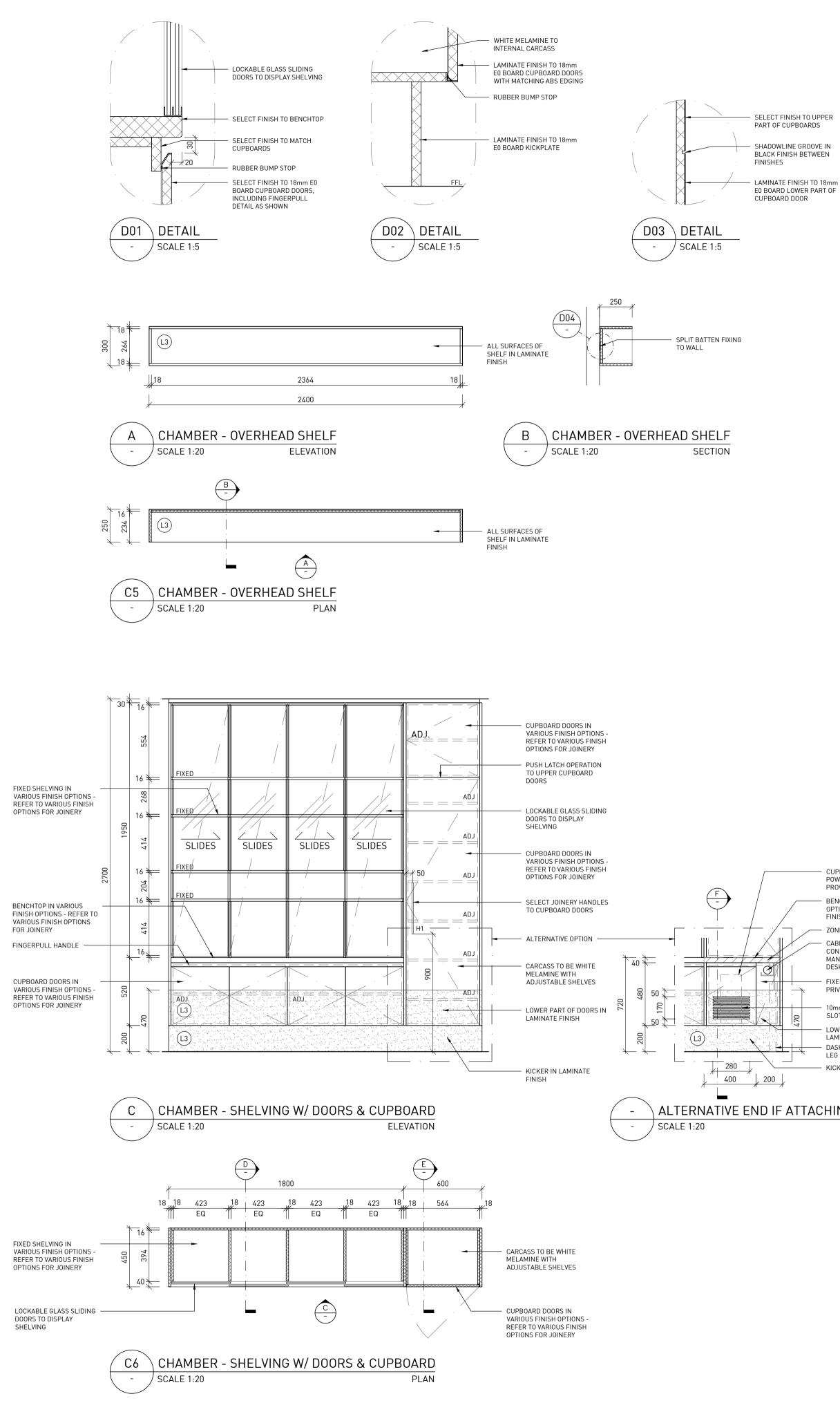
VARIOUS FINISH OPTIONS FOR .	JOINERY
REFER TO VARIOUS FINISH OPTIONS FOR JOINERY AND FINISHES SCHEDULE	
TIMBER LOOK LAMINATE	
L1 - FLORENTINE WALNUT	WALNUT
L6 - NATURAL OAK	OAK
L2 - SOFT WALNUT	WHITEWASH
TIMBER VENEER	
TB3 - WALNUT	WALNUT
TB4 - OAK	OAK
TB5 - VIBRANT OAK COOL WHITE	WHITEWASH

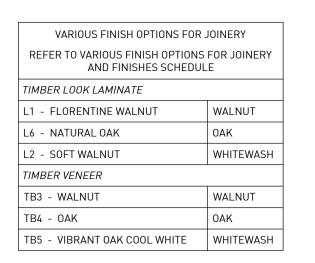
VARIOUS FINISH OPTIONS FOR UPHOLSTERY	
REFER TO VARIOUS FINISH OPTIONS AND FINISHES SCHEDU	
VINYL	
F2 - ZONE EQUATOR	WALNUT
F4 - ZONE URBAN	OAK
F3 - ZONE BUILDING	WHITEWASH
FABRIC	
F8 - FEEL ZEN	WALNUT
F10 - FEEL RESPECTED	OAK
F9 - SYNERGY SERENDIPITY	WHITEWASH
LEATHER	
F5 - STUDIO HAWTHORN	WALNUT
F7 - STUDIO SLATE	OAK
F6 - STUDIO ACORN	WHITEWASH

1. REFER T 2. DOORS & SPECIFIE BE USED 3. ALL EXPO EDGING. I LAMINATI LAMINATI

PUSH LATCH OPERATION TO UPPER CUPBOARD DOORS OPEN FIXED SHELVING IN
 VARIOUS FINISH OPTIONS -REFER TO VARIOUS FINISH CUPBOARD DOORS IN VARIOUS FINISH OPTIONS -REFER TO VARIOUS FINISH OPTIONS FOR JOINERY SELECT JOINERY HANDLES TO CUPBOARD DOORS FINISH OPTIONS - REFER TO VARIOUS FINISH OPTIONS (D03) REFER TO VARIOUS FINISH CARCASS TO BE WHITE • MELAMINE WITH ADJUSTABLE SHELVES 00 KICKER IN LAMINATE FINISH 380 70 D02 CHAMBER - CUPBOARD Ó D 🛝 CHAME С / SCALE 1: SCALE 1:20 SECTION --SELECT FINISH TO UPPER PART OF CUPBOARDS SHADOWLINE GROOVE IN BLACK FINISH BETWEEN FINISHES - LAMINATE FINISH TO 18mm E0 BOARD LOWER PART OF CUPBOARD DOOR D03 DETAIL D04 DETAIL SCALE 1:5 - / SCALE 1:5 -

JOINERY LEGEND:	
 FINISH SYMBOL. REFER TO FINISHES SCHEDULE FOR CODE SPECIFICTION FITTING, FIXTURE & EQUIPMENT SYMBOL. REFER TO FFE SCHEDULE FOR CODE SPECIFICTION 	ABN: 50 100 783 408
 FOR CODE SPECIFICTION FOR CODE SPECIFICTION FOR CODE SPECIFICTION SINGLE GPO SINGLE GPO SINGLE GPO SINGLE DATA D SINGLE DATA D SINGLE USB C SYMBOL INDICATES FINISH PATTERN/GRAIN DIRECTION JOINERY NOTES: REFER TO FINISHES & FFE SCHEDULE FOR ALL CODE SPECIFICATIONS DOORS & CARCASS OF MIN. 18mm E0 BOARD - FRONTS AND EDGES IN SPECIFIED LAMINATE FINISH. HIGH MOISTURE RESISTANT E0 BOARD TO BE USED IN WET AREA'S ALL EXPOSED EDGES (UNLESS OTHERWISE NOTED) ARE TO BE ABS EDGING, NOTE: CODE INDICATED ON DETAILS TO EDGES INDICATES LAMINATE COLOUR TO BE MATCHED IN ABS EDGING NOT SHELF EDGED LAMINATE ALL JOINERY SHALL BE FINISHED EXTERNALLY AS NOTED ON DRAWINGS & INTERNALLY IN WHITE MELAMINE APPLIED TO EO SUBSTRATE UNLESS OTHERWISE NOTED JOINER AND BUILDER TO CO-ORDINATE ALL WORKS WITH CONSULTANTS PRIOR TO COMMENCEMENT AND DURING WORKS. ANY DISCREPANCIES TO BE BROUGHT TO INCORP'S ATTENTION FOR EVALUATION & CLARIFICATION/ALTERATION WHERE REQUIRED 	ABN: 50 100 783 408 incorp melbourne the hub level 2, 696 bourke st melbourne vic 3000 australia t 03 9257 8800 www.incorp.solutions sydney melbourne brisbane perth san francisco seattle dubai <u>copyright</u> these drawings and design concepts remain the property of incorp property solutions group pty ltd and may not be reproduced whole or in part without the expressed permission of incorp. <u>note:</u> all site measurements and services shall be checked prior to fabrication and/or construction. incorp shall be notified of any discrepancies on site. do not scale dimensions directly from drawings.
 GIVEN VERTICAL DIMENSIONS TO FLOOR ARE TAKEN FROM FFL (FINISHED FLOOR LEVEL) BUILDER TO PATCH & PAINT WHERE REQUIRED. FOR ALL ELECTRICAL SPECIFICATIONS PLEASE REFER TO ELECTRICAL DRAWINGS 	the contractor is to verify existing site conditions.the contractor is to check fixings to existingsubstrates prior to commencing work. thecontractor is to install materials on site tomanufacturer's recommendation. the contractor isto co-ordinate with all other trades on site.if any notation or dimensioning is unclear orconflicting, the contractor must first clarify withincorp before pricing, manufacturing or installing.
50 \	A ISSUED FOR TENDER 03.02.20
PUSH LATCH OPERATION TO UPPER CUPBOARD DOORS ADJ	
CARCASS TO BE WHITE MELAMINE WITH ADJ ADJ CUPBOARD DOORS IN VARIOUS FINISH OPTIONS - REFER TO VARIOUS FINISH OPTIONS FOR JOINERY SELECT JOINERY HANDLES TO CUPBOARD DOORS ADJ ADJ ADJ ADJ ADJ ADJ ADJ ADJ	
VENTILATION SLOTS PAINTED OUT BLACK CUPBOARD FOR COMPUTER CPU. POWER AND DATA POINTS TO BE PROVIDED TO REAR OF CUPBOARD KICKER IN LAMINATE FINISH	
CHAMBER - CUPBOARD	sheet status: TENDER
SCALE 1:20 SECTION	I EINDER scale: date: VARY @ A1 31.01.2020
	design: drawn:
	CJ CJ project no: M20-0009
10mm ROUTED VENTILATION SLOTS PAINTED OUT BLACK	client: BARRISTERS' CHAMBERS LIMITED
	Barristers' Chambers Limited
AIL E 1:5	site: LEVEL 16 & 17 460 LONSDALE STREET MELBOURNE VIC 3000
CONTRACTOR TO	drawing title: CHAMBER
SUPPLY SHOP	CO3 & CO4 JOINERY DETAILS





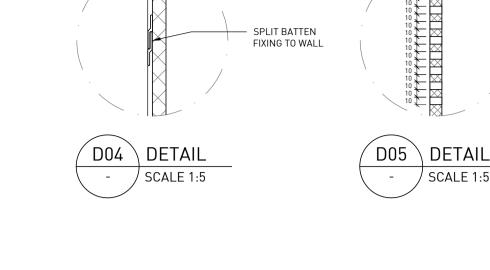
AA FINIS SPEC AA FITTI FOR & 🗜 1D & 🗢

SYME

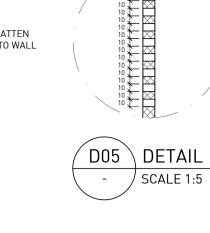
- JOINERY NO 1. REFER TO
- 2. DOORS & SPECIFIE BE USED
- 3. ALL EXPC EDGING. I LAMINATI LAMINATI 4. ALL JOIN
- & INTERN OTHERWI 5. JOINER A CONSULT
- DISCREPA EVALUATI 6. GIVEN VE
- (FINISHE 7. BUILDER
- 8. FOR ALL I DRAWING

- S &DJ PUSH LATCH OPERATION TO UPPER CUPBOARD 18 🛬 DOORS LOCKABLE GLASS SLIDING DOORS TO DISPLAY SHELVING | 18 🛬 · CUPBOARD DOORS IN FIXED SHELVING IN VARIOUS FINISH OPTIONS -VARIOUS FINISH OPTIONS -REFER TO VARIOUS FINISH CUPBOARD FOR COMPUTER CPU. 18 💺 REFER TO VARIOUS FINISH LDA OPTIONS FOR JOINERY POWER AND DATA POINTS TO BE OPTIONS FOR JOINERY PROVIDED TO REAR OF CUPBOARD 18 🛬 BENCHTOP IN VARIOUS FINISH SELECT JOINERY HANDLES **OPTIONS - REFER TO VARIOUS** TO CUPBOARD DOORS BENCHTOP IN VARIOUS LDA N FINISH OPTIONS FOR JOINERY FINISH OPTIONS - REFER TO (D01 ZONE TO CONNECT DESKTOP VARIOUS FINISH OPTIONS FOR JOINERY CABLE HOLE THROUGH PANEL TO CONNECT CUPBOARD TO CABLE FINGERPULL HANDLE LDA S MANAGEMENT TRAY BELOW 40 (D03) DESKTOP CUPBOARD DOORS IN VARIOUS FINISH OPTIONS -- FIXED PANEL TO ALLOW FOR DESK -REFER TO VARIOUS FINISH PRIVACY PANEL OPTIONS FOR JOINERY Y D03 \ 10mm ROUTED VENTILATION - CARCASS TO BE WHITE -SLOTS PAINTED OUT BLACK MELAMINE WITH ADJUSTABLE SHELVES CARCASS TO BE WHITE LOWER PART OF DOORS IN LAMINATE FINISH MELAMINE WITH - KICKER IN LAMINATE ADJUSTABLE SHELVES - DASHED LINE INDICATES DESK FINISH - KICKER IN LAMINATE LEG 380 70 D02 FINISH 380 70 D02 - KICKER IN LAMINATE FINISH -ALTERNATIVE END IF ATTACHING TO DESK D CHAMBER - SHELVING W/ DOORS E ` CHAMBER - CUPBOARD ELEVATION -SCALE 1:20 SECTION -/ SCALE 1:20 SECTION
 - 380 F CHAMBER

- / SCALE 1:20



30 1 2

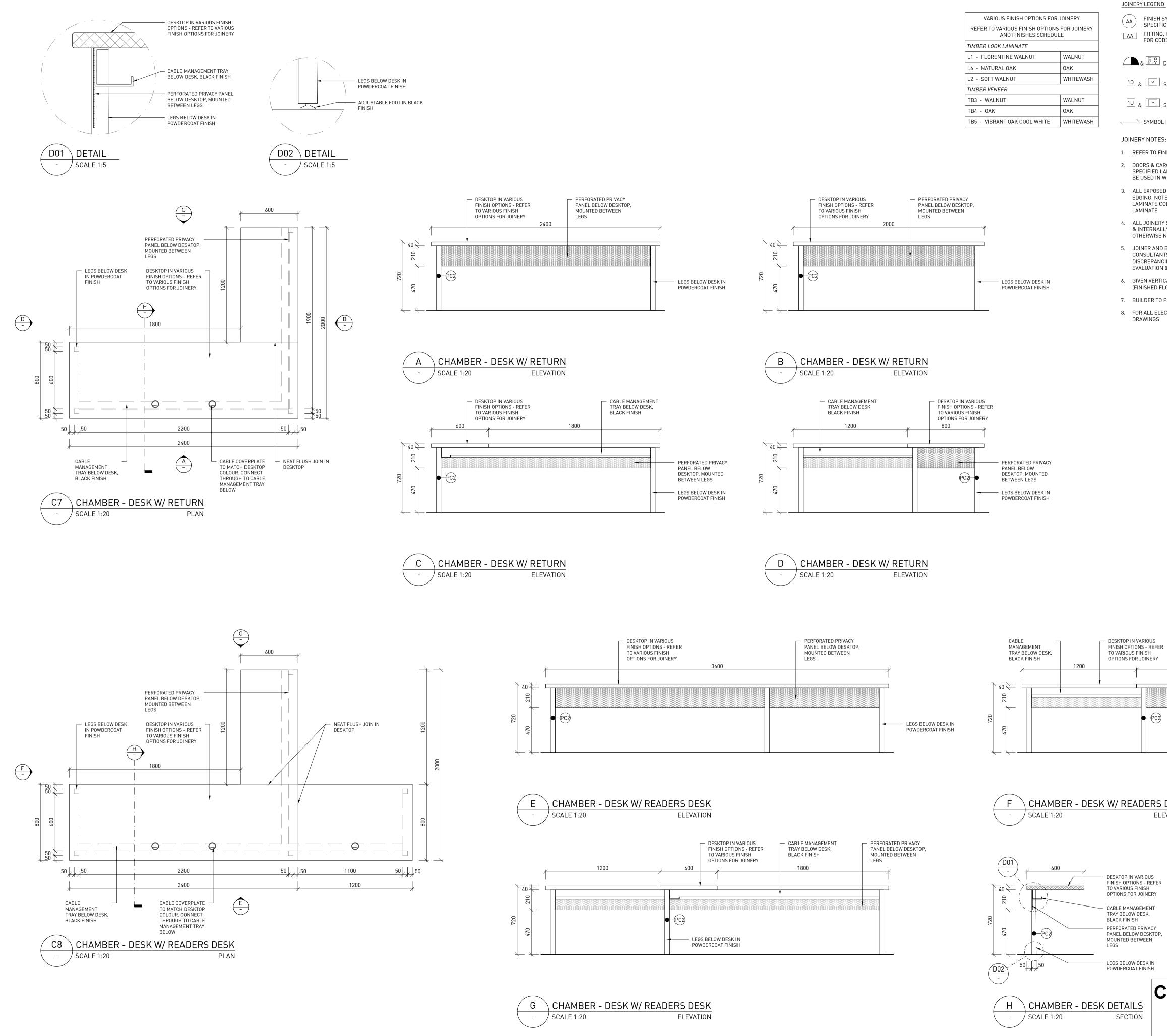


10mm ROUTED

VENTILATION SLOTS PAINTED OUT BLACK

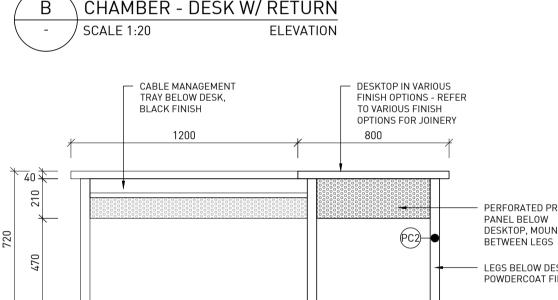
JOINERY LEGEND:

JOINERY LEGEND: (A) FINISH SYMBOL. REFER TO FINISHES SCHEDULE FOR CODE SPECIFICTION (A) FITTING, FIXTURE & EQUIPMENT SYMBOL. REFER TO FFE SCHEDULE FOR CODE SPECIFICTION (A) FITTING, FIXTURE & EQUIPMENT SYMBOL. REFER TO FFE SCHEDULE FOR CODE SPECIFICTION (A) (A) (A) (B) (A) (B) (A) (B) (A) (B) (A) (B) (B) (C) (A) (B) (B) (C) (B) (C) (B) (C) (B) (C) (C) (C) (C) (C) (D) (C) (C) (C)	incorp melbourne the hub level 2, 696 bourke st melbourne vic 3000 australia t 03 9257 8800 www.incorp.solutions sydney melbourne brisbane perth san francisco seattle dubai <u>copyright</u> these drawings and design concepts remain the property of incorp property solutions group pty ltd and may not be reproduced whole or in part without the expressed permission of incorp. <u>note:</u> all site measurements and services shall be checked prior to fabrication and/or construction. incorp shall be notified of any discrepancies on site. do not scale dimensions directly from drawings. <u>the contractor</u> is to verify existing site conditions. the contractor is to check fixings to existing substrates prior to commencing work. the contractor is to install materials on site to manufacturer's recommendation. the contractor is to co-ordinate with all other trades on site. if any notation or dimensioning is unclear or conflicting, the contractor must first clarify with incorp before pricing, manufacturing or installing.
ADJ ADJ ADJ ADJ ADJ ADJ ADJ ADJ	issue rev description date A ISSUED FOR TENDER 03.02.20
AMBER - CUPBOARD LE 1:20 SECTION	TENDER scale: date: VARY (0 A1 31.01.2020 design: drawn: CJ CJ project no: M20-0009 client: BARRISTERS' CHAMBERS LIMITED BARRISTERS' CHAMBERS LIMITED Site: LEVEL 16 & 17 Chambers site: LEVEL 16 & 17 460 LONSDALE STREET MELBOURNE VIC 3000
CONTRACTOR TO SUPPLY SHOP DRAWINGS	drawing title: CHAMBER C05 & C06 JOINERY DETAILS drawing no: A0-10.3



VARIOUS FINISH OPTIONS FOR JOINERY		
REFER TO VARIOUS FINISH OPTIONS FOR JOINERY AND FINISHES SCHEDULE		
TIMBER LOOK LAMINATE		
L1 - FLORENTINE WALNUT	WALNUT	
L6 - NATURAL OAK	OAK	
L2 - SOFT WALNUT	WHITEWASH	
TIMBER VENEER		
TB3 - WALNUT	WALNUT	
TB4 - 0AK	OAK	
TB5 - VIBRANT OAK COOL WHITE	WHITEWASH	





CHAMBER - DESK W/ READERS DESK

AAFINISH SYMBOL. REFER TO FINISHES SCHEDULE FOR CODE
SPECIFICTION AA FITTING, FIXTURE & EQUIPMENT SYMBOL. REFER TO FFE SCHEDULE FOR CODE SPECIFICTION د المعالم معالم incorp melbourne the hub 1D & SINGLE DATA 2D & OO DOUBLE DATA level 2, 696 bourke st melbourne vic 3000 australia 1U & SINGLE USB 2U & DOUBLE USB t 03 9257 8800 SYMBOL INDICATES FINISH PATTERN/GRAIN DIRECTION www.incorp.solutions sydney melbourne brisbane perth 1. REFER TO FINISHES & FFE SCHEDULE FOR ALL CODE SPECIFICATIONS san francisco seattle dubai 2. DOORS & CARCASS OF MIN. 18mm E0 BOARD - FRONTS AND EDGES IN SPECIFIED LAMINATE FINISH. HIGH MOISTURE RESISTANT E0 BOARD TO BE USED IN WET AREA'S <u>copyright</u> 3. ALL EXPOSED EDGES (UNLESS OTHERWISE NOTED) ARE TO BE ABS these drawings and design concepts remain the EDGING. NOTE: CODE INDICATED ON DETAILS TO EDGES INDICATES LAMINATE COLOUR TO BE MATCHED IN ABS EDGING NOT SHELF EDGED property of incorp property solutions group pty ltd and may not be reproduced whole or in part without 4. ALL JOINERY SHALL BE FINISHED EXTERNALLY AS NOTED ON DRAWINGS the expressed permission of incorp. & INTERNALLY IN WHITE MELAMINE APPLIED TO EO SUBSTRATE UNLESS OTHERWISE NOTED note: all site measurements and services shall be 5. JOINER AND BUILDER TO CO-ORDINATE ALL WORKS WITH checked prior to fabrication and/or construction. CONSULTANTS PRIOR TO COMMENCEMENT AND DURING WORKS. ANY incorp shall be notified of any discrepancies on site. DISCREPANCIES TO BE BROUGHT TO INCORP'S ATTENTION FOR EVALUATION & CLARIFICATION/ALTERATION WHERE REQUIRED do not scale dimensions directly from drawings. 6. GIVEN VERTICAL DIMENSIONS TO FLOOR ARE TAKEN FROM FFL the contractor is to verify existing site conditions. (FINISHED FLOOR LEVEL) the contractor is to check fixings to existing 7. BUILDER TO PATCH & PAINT WHERE REQUIRED. substrates prior to commencing work. the 8. FOR ALL ELECTRICAL SPECIFICATIONS PLEASE REFER TO ELECTRICAL contractor is to install materials on site to manufacturer's recommendation. the contractor is to co-ordinate with all other trades on site. if any notation or dimensioning is unclear or conflicting, the contractor must first clarify with incorp before pricing, manufacturing or installing. issue rev description date A ISSUED FOR TENDER 03.02.20 PERFORATED PRIVACY PANEL BELOW DESKTOP, MOUNTED BETWEEN LEGS — LEGS BELOW DESK IN POWDERCOAT FINISH sheet status: TENDER date: 31.01.2020 scale: VARY @ A1 ELEVATION design: drawn: CJ CJ project no: M20-0009 BARRISTERS' CHAMBERS LIMITED **Barristers'** Chambers Limited LEVEL 16 & 17 460 LONSDALE STREET MELBOURNE VIC 3000 CONTRACTOR TO drawing title: CHAMBER **SUPPLY SHOP** C07 & C08 JOINERY DETAILS drawing no: issue: A0-10.4 DRAWINGS Α